Depopulation & Clearinghouse Update

Carl Rockman, Vice President, Agency & Market Services



Depopulation Update

2021 Depopulation Results

Personal Lines Depopulation Results						
Month	OIR Approved ¹	Requested by Insurers ²	Policyholder Choice Letters Mailed ³	Assumed ⁴	Assumption Rate ⁵	Exposure Removed ⁶
February	10,863	7,013	7,013	1,071	15%	\$425,943,944
April	0	0	0	0	0%	\$0
June	0	0	0	0	0%	\$0
August	0	0	0	0	0%	\$0
October	6,345					
December						
YTD Totals	17,208	7,013	7,013	1,071	15%	\$425,943,944

¹OIR approval is maximum number of policies permitted to be assumed by insurers.

Commercial Lines Depopulation Results

There were no OIR approvals for participation in 2021 Commercial Lines assumptions.



²Sum of all policies requested by insurers, including duplicate offers from multiple carriers.

³Total letters mailed, one (1) per policy. Multiple offers may be contained in a single mailing.

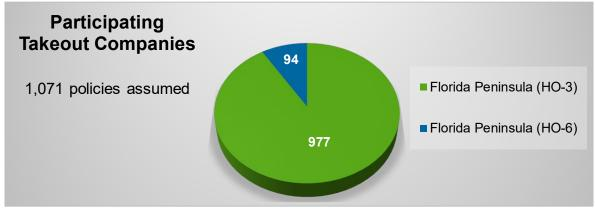
⁴Policies assumed by insurers on Assumption Date.

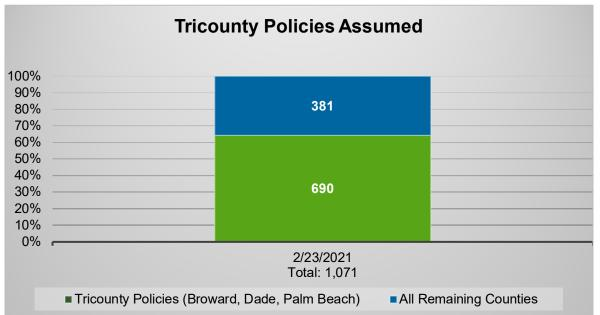
⁵Quotient of 'Assumed' divided by 'Policyholder Choice Letters Mailed'.

⁶Exposure Removed as of Assumption Date.

Depopulation Update

2021 YTD Depopulation Results

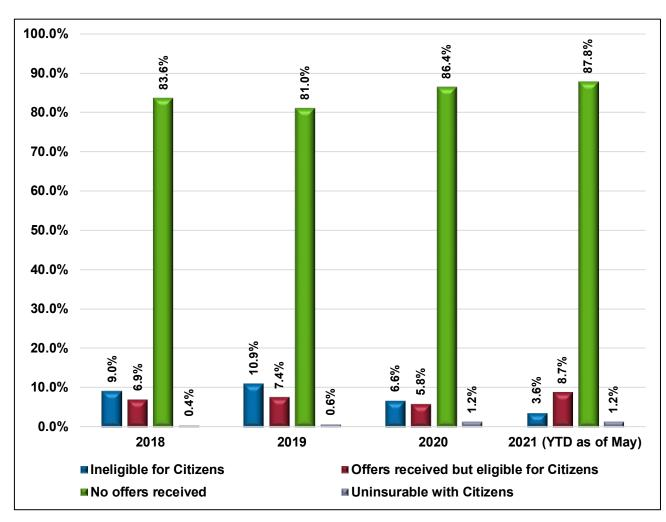






Clearinghouse Update

New Business Update



Number of risks averted (all lines):

- 2018 20,700
- 2019 20,994
- 2020 22,221
- 2021 (YTD as of May) -18,331

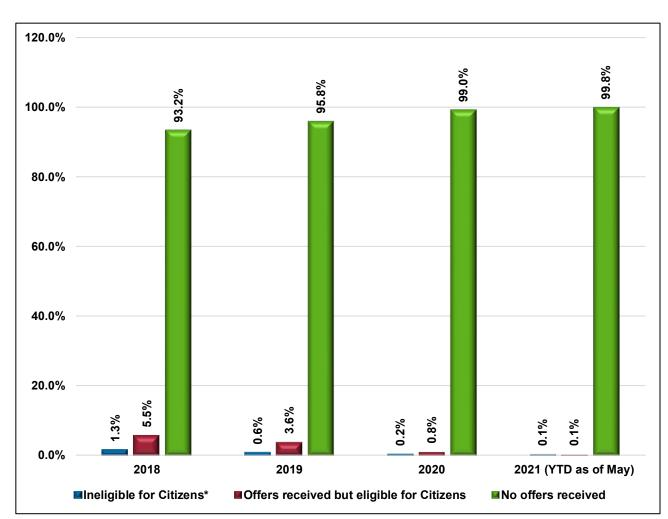
Amount of Coverage A averted:

- 2018 \$5.2B
- 2019 \$5.7B
- 2020 \$7.3B
- 2021 (YTD as of May) \$6.4B



Clearinghouse Update

Renewal Update



Risk Removed (All Lines)

Amount of Coverage A removed:

- 2018 \$651.3M
- 2019 \$221.5M
- 2020 \$111M
- 2021 (YTD as of May) \$5.5M

15,745 policies have been nonrenewed by Citizens as a result of offers made at renewal through the Clearinghouse.



*Ineligible means a comparable offer of coverage was received through the Clearinghouse that had a premium that was equal to or less than the Citizens renewal premium.