Market Accountability and Advisory Committee Depopulation and Clearinghouse Update

March 19, 2020



Depopulation Update



2019 Summary



Personal Lines	Month	OIR Approved ¹	Requested by Insurers ²	Policyholder Choice Letters Mailed ³	Assumed ⁴	Assumption Rate ⁵	Exposure Removed ⁶
Lines	19-Feb	37,500	13,674	13,550	3,263	24%	\$488,566,887
	19 - Apr	15,000	0	0	0	0%	\$0
	19-Jun	15,000	800	800	277	35%	\$37,216,460
	19-Aug	22,500	19,612	19,612	3,411	17%	\$912,969, 57 1
	19-Oct	35,000	8,089	8,089	2,701	33%	\$623,908,584
	19-Dec	19,577	766	766	308	40%	\$53,629,160
	Totals	144,577	42,941	42,817	9,960	23%	\$2,116,290,662

Commercial Lines

Month	OIR Approved ¹	Requested by Insurers ²	Assumption Offers Made ³	Assumed ⁴	Assumption Rate ⁵	Exposure Removed ⁶
19-Jan	525	239	142	124	87%	\$64,475,930
19-Mar	0	0	0	0	0%	\$0
19-May	0	0	0	0	0%	\$0
19-Jul	0	0	0	0	0%	\$0
19-Sep	0	0	0	0	0%	\$0
19-Nov	0	0	0	0	0%	\$0
Totals	525	239	142	124	87%	\$64,475,930

¹OIR approval is maximum number of policies permitted to be assumed by insurers. ²Sum of all policies requested by insurers, including duplicate offers from multiple carriers. ³ Total letters mailed, one (1) per policy. Multiple offers may be contained in a single mailing. ⁴Policies assumed by insurers on Assumption Date. ⁵Quotient of 'Assumed' divided by 'Policyholder Choice Letters Mailed'. ⁶ Exposure Removed as of Assumption Date.



2020 to date

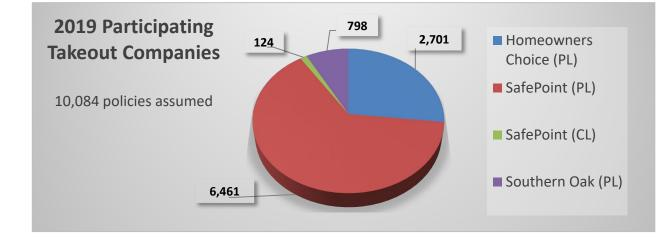
Personal Lines

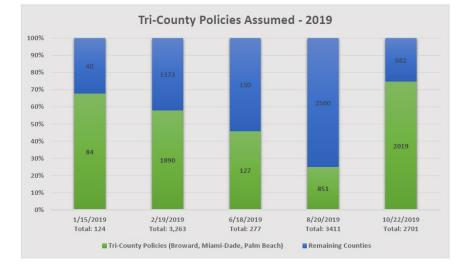
Month	OIR Approved ¹	Requested by Insurers ²	Policyholder Choice Letters Mailed ³	Assumed ⁴	Assumption Rate ⁵	Exposure Removed ⁶
20-Feb	19,577	2,995	2,965	986	33%	\$271,249,805
20-Apr	19,500					
20-Jun						
20-Aug						
20-Oct						
20-Dec						
Totals	39,077	2,995	2,965	986	33%	\$271,249,805
			Commercial Lines			

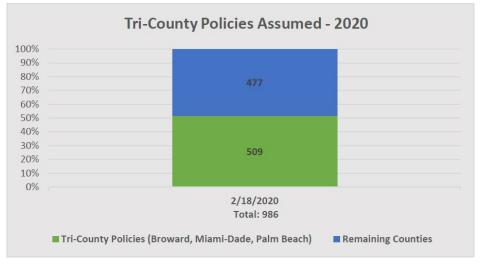
At this time, there are no OIR approvals for participation in 2020 Commercial Lines assumptions.

¹OIR approval is maximum number of policies permitted to be assumed by insurers. ²Sum of all policies requested by insurers, including duplicate offers from multiple carriers. ³Total of all Offer/Opt-out Letters mailed to Policyholders. ⁴Policies assumed by insurers on Assumption Date. ⁵Quotient of 'Assumed' divided by 'Assumption Offers Made'. ⁶ Exposure Removed as of Assumption Date.







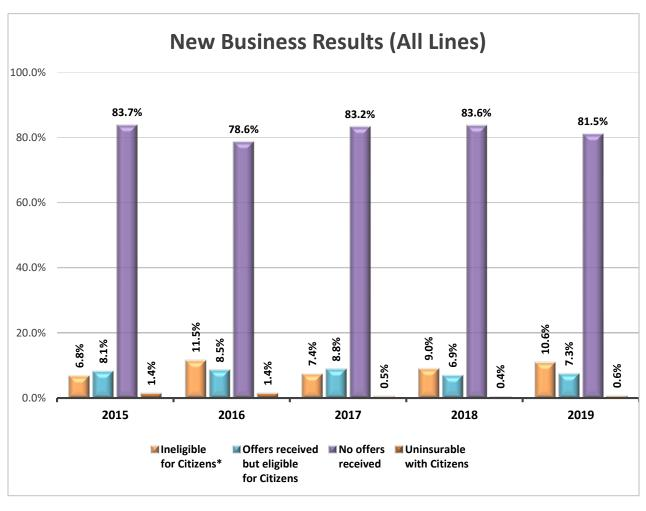


Clearinghouse Update



CITIZENS

New Business Update



Number of risks averted (all lines) :

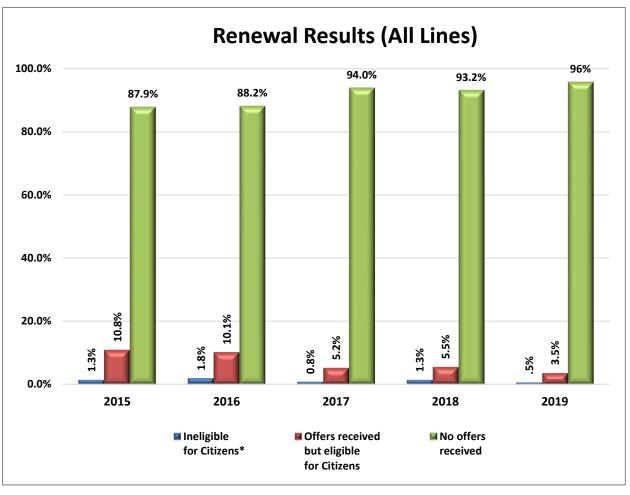
- 2015 10,970
- 2016 20,710
- 2017 13,262
- 2018 20,700
- 2019 20,994

Amount of Coverage A averted:

- 2015 \$3.1B
- 2016 \$5.3B
- 2017 \$3.3B
- 2018 \$5.2B
- 2019 \$5.7B

Renewal Update





Risk Removed (All Lines) Amount of Coverage A removed:

- 2015 \$637M
- 2016 \$529M
- 2017 \$305.6M
- 2018 \$651.3M
- 2019 \$221.5M
- 14,804 policies have been non-renewed by Citizens as a result of offers made at renewal through the Clearinghouse.

*Ineligible means a comparable offer of coverage was received through the Clearinghouse that had a premium that was equal to or less than the Citizens renewal premium.



Risk Averted Update

<u>2019</u>

New Business

• 20,994 risks deemed ineligible for Citizens representing \$5.7B in Coverage A averted

Renewal Business

1,273 risks deemed ineligible for Citizens representing \$221.5M in Coverage A averted

<u>Total</u>

• 22,267 risks deemed ineligible for Citizens representing \$6B in Coverage A averted



• Mobile Home policy forms being added to the Clearinghouse.

Coming in 2020

- New Business going live March 23.
- Renewals going live April 19, impacting renewals effective starting June 24.